



Digital Full Colour Multifunctional System

Compact Cubic Design perfect for the Modern Office Environment



Where will you put it?

Get the job done with a smartly designed full-colour A3 MFD from Sharp. It has a clean and compact 560 mm-wide profile, so you can place it on a desk, on a counter—almost anywhere. The simple interface of this MFD makes it easy and intuitive to operate. And its ability to handle a wide range of essential business functions is sure to enhance your workflow. As a standalone machine or as part of an office network of MFDs, it's built to fit in perfectly in any workplace.



AR (augmented reality) app

Read one of the QR Codes[®] on the right to download the free AReader[®] app, and use the app to read the AR marker printed on this page. The MFD will appear on your device screen as a virtual 3D image*. * 'On-screen image not shown to scale.

ins









4-in-1 Functionality

Four functions—copier, printer, scanner, and fax*—are packed into one compact unit. *Requires optional BP-FX10.



Direct Printing/Scanning with USB Drives

You can directly print from—or scan to—a USB drive, without using a PC.

Compact Size

Measuring just 560 × 560 × 653 mm, this MFD is small enough to place almost anywhere.



Simulate installation with the AR app

Want to display a life-size image* of a Sharp MFD on your mobile device? Use the AR marker, which you can print out from Sharp's website. This makes it easy to imagine what the MFD will look like in your office or workplace. For details, visit http://www.sharp-world.com/products/copier/downloads/armarkers/ or scan the QR Code on the right.



*The measurement of the on-screen MFD may not appear exact in some cases.

Stylish Design

The MFD's simple cubic form and two-tone colouring matches any business setting.



Wireless Connectivity*

The MFD can connect wirelessly with Wi-Fi-capable mobile devices. *Requires optional MX-EB18.



Link with Mobile Devices

The Sharpdesk Mobile* app lets you smoothly

print from—or scan to—a mobile device.

*For details, see the Sharpdesk Mobile support website: http://sharp-world.com/products/copier/docu_solutions/ mobile/sharpdesk_mobile/



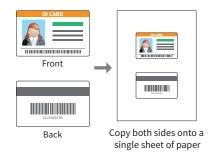
Fits a range of work styles

□ Want to work more efficiently

- □ Want to print on different paper types
- □ Want to reduce paper use

ID Card Copy

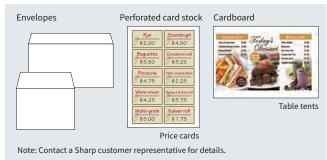
The MFD has a dedicated key that lets you easily copy both sides of a card onto a single page. Whether it's an ID card or a driver's license, you save time, effort, *and* paper.



Versatile Paper Handling

The main unit paper tray can take paper sizes from A3 to A5, while the multi bypass tray can also handle A6 paper. The optional paper feed units handle paper up to 220 g/m² thick, while the multi bypass tray takes paper up to 256 g/m² thick^{*1}. In addition to plain paper, the MFD can handle a number of other paper types^{*2}, such as envelopes, removable adhesive paper, and glossy paper. Versatile paper handling like this gives you more scope for different printing applications.

*1: 256 g/m² thick paper cannot be fed via main unit paper tray.
*2: Must be fed via multi bypass tray.



Automatic Paper Setting Screen

When you feed paper into the multi bypass tray, a paper setting window pops up automatically on the LCD control panel. You don't need to manually call up the setting screen.



Multiple Scan Destinations

There are many ways to distribute scanned documents. They can be sent to an FTP server, to a network folder, or to a USB drive. Or they can be sent directly to a designated PC desktop* or as e-mail attachments.

Effective data sharing and management



*Requires Network Scanner Tool Lite.

Automatic Document Feeding

An RSPF (reversing single pass feeder) efficiently feeds in up to 100 sheets of either one- or two-sided originals. Because you can feed in a batch of multiple pages at once, it boosts copying and scanning efficiency.



Poster Printing*

The MFD can enlarge an image (print data) by up to 16 times (4 × 4) and then divide it onto separate sheets for printing. You can then stick the sheets together to make a giant poster. *For Windows® OS only





 The sheets have a margin so you can glue them together

FIts various business scenarios

□ Want essential business functions

Want to integrate printer and fax functions
Want to check faxes while outside the office

Printing Two Pages on One Sheet

Duplex printing allows printing on both sides of a sheet of paper. The MFD can also print two pages of content on the same side of a sheet of paper. Using both of these functions at the same time lets you print four pages on one sheet. It's a great way to reduce paper use and cut paper costs.



Auto Zoom Selection and Fit-to-Page Function

The MFD automatically reduces or enlarges the image to fit the selected paper size. You don't need to manually set the zoom ratio, so there's less chance of printing errors.


Rotation Sort*

Every other copy of a document is rotated 90 degrees when it's delivered to the output tray. This takes the hassle out of sorting copies and comes in handy when you need to print many copies of multi-page documents.

 $^{\star}\mbox{Two}$ paper trays must be loaded with the same-sized paper in a different orientation (landscape and portrait).

Example: Making 2 copies of a 2-page document





Network Scanner Tool Lite*

Document data scanned on the MFD can be sent to and stored on your PC via a network. With Network Scanner Tool Lite, you can easily store large-volume data (or many separate originals) in a specified folder on your PC.

*Download from the following website:

http://www.sharp-world.com/products/copier/downloads/

Print Hold and Confidential Print

The MFD's Print Hold function withholds output until you execute a print command from the control panel. For extra security, the Confidential Print function requires you to enter a PIN code at the MFD before printing can start.

Super G3 Fax*

The MFD can work as a Super G3 fax machine, employing JBIG data compression for fast transmission times. Sending files quickly helps to reduce transmission costs. *Requires optional BP-FX10.

PC-Fax Transmission*

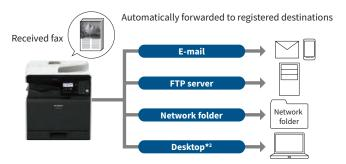
You can directly send a document created on your PC to a recipient's fax machine via the MFD. This saves time, effort, *and* paper, because you don't need to print the document before faxing it.



*Requires optional BP-FX10.

Inbound Routing*1

Inbound routing lets you forward received faxes to a PC desktop*², FTP server, network folder, or e-mail address without printing to paper.



*1: Requires optional BP-FX10.

*2: Requires Network Scanner Tool Lite.

ts your needs

- Want an MFD that can be used intuitively
- □ Want to protect confidential information
- Want to reduce power consumption

4-Inch 5-Line LCD with Backlight

The MFD's control panel is designed to be easy to use. Along with function icons and large buttons, it features a 4-inch 5-line LCD with backlight. The buttons are indented in the middle to make them easier to press.

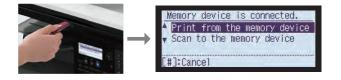
Free-Tilting Control Panel

The control panel can be tilted freely at various angles. This gives you easy viewing and easy operation, no matter where the MFD is placed or who is using it.



Pop-up Command Screen

Insert a USB drive into the MFD and a command screen will automatically pop up on the LCD. Right away you can print files from the USB drive or scan documents directly to the USB drive.



Eco Scan

The Eco Scan function saves energy by keeping the fusing system shut down whenever it's not needed—for example, when you're sending scans or faxes.

Auto Power Shut-off

To save electricity, an auto power shut-off function automatically puts the MFD into energy-saving mode after a period of inactivity.



LED Status Lamps

On the control panel are two LED lamps: one red, one green. These light up to notify you—even from a distance—that, for example, the machine is "now printing" or "out of paper."

Job Programs and Scanner Program Keys

These features let you register frequently used functions and settings for easy, one-touch recall. This eliminates the need to make settings each time.

SSL and IPsec

SSL encryption gives you secure network communications for actions such as printing, e-mailing, or accessing an FTP server. Network security is further boosted by IPsec, which encrypts packets of data sent over the IP network.

IP/MAC Address Filtering

Only PCs, smartphones, and tablets whose IP address or MAC address is registered are allowed to access the MFD.

User Authentication

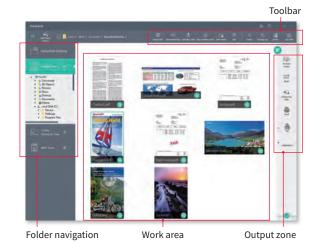
User authentication restricts access to the MFD by requiring a password. Up to 30 users can be registered this way.

Data Erasure

Retained data, including personal information, can be erased when it's time to replace the MFD. This helps to protect your confidential information.

Sharpdesk* Software for Sharing and Collaborating in Small Workgroups

Sharpdesk is a comprehensive document management solution that allows you to seamlessly handle computer files as well as scanned documents and images. Using Sharpdesk's intuitive drag-and-drop interface, you can collect, store, organise, view, edit, modify, print, and distribute documents within a single application. It even supports OCR, so scanned images and text extracted and converted from existing files can be saved as a searchable PDF or Office Open XML file. Sharpdesk can be smoothly integrated with an MFD, a file server, or both. This allows departments and teams to use it as a simple workflow application that facilitates information sharing and collaboration. *Requires optional Sharpdesk License Kit.



Sharpdesk Document Workflow Print File server Cloud NAS [O] TWAIN-compliant PC-Fax Synced folder scanner/camera XLSX W Shared folder E-mail JPG TIFF Sharp MFD Convert by OCR Convert to PDF (including file compose) PC Collect Store, Organise, View, Edit, Modify Print, Distribute

System Configuration



Specifications for Optional Equipment

BP-CS10 500-Sheet Paper Feed Tray

Paper size	A3 to A5*1
Paper capacity	500 sheets
Dimensions (W x D x H)	560 x 560 x 145 mm
Weight (approx.)	6.7 kg

BP-DE10 Stand with 2 x 500-Sheet Paper Drawer

Paper size Upper and lower tray	A3 to A5*1
Paper capacity Upper and lower tray	500 sheets each
Dimensions (W x D x H)	560 x 585 x 329 mm
Weight (approx.)	21 kg

BP-DS10 High Stand

Dimensions (W x D x H)*2	560 x 585 x 311 mm
Weight (approx.)	11 kg

Note: All specifications relating to paper capacity refer to 80 g/m² paper. *1: Only short-edge feeding can be used with A5 paper.

*2: Including adjusters and protuberances.

B/W: 8.0 sec.

25% to 400% (25% to 200% using RSPF) in 1% increments

Scan to e-mail/desktop*8/FTP server/network folder (SMB)/

Metric: 10 ratios (5R/5E), inch: 8 ratios (4R/4E)

Pull scan (TWAIN-compliant application)

Push scan: 100, 150, 200, 300, 400, 600 dpi

Pull scan: 75, 100, 150, 200, 300, 400, 600 dpi 50 dpi to 9,600 dpi via user setting*6

[Colour & B/W] Max. 37 originals/min.

SPECIFICATIONS

General

Copier

Resolution

Gradation

Zoom range Preset copy ratios

Scan method

Scan speed*⁵ Resolution

File formats Scan destinations

Original paper size

First copy time*4

Continuous copy

Network Scanner

General	General	
Туре	Desktop	
Engine speed	A4*1: Max. 25/20 ppm	
	A3: Max. 14/12 ppm	
Control panel display	4-inch 5-line LCD	
Paper size	Max. A3W, min. A6*2	
Paper capacity	Standard: 350 sheets	
(80 g/m ²)	(250-sheet tray and 100-sheet multi bypass tray)	
	Maximum: 1,850 sheets	
	(350 sheets & optional 3 x 500-sheet tray)	
Paper weight	Tray 1: 60 g/m ² to 105 g/m ²	
	Trays 2–4 (BP-CS10/DE10): 60 g/m ² to 220 g/m ²	
	Multi bypass tray: 55 g/m ² to 256 g/m ²	
Warm-up time* ³	29 sec.	
Memory	2 GB (copy/print shared)	
Power requirements	Rated local AC voltage ±10%, 50/60 Hz	
Power consumption	Max. 1.84 kW (220 V to 240 V)	
Dimensions (W x D x H)	560 x 560 x 653 mm	
Weight (approx.)	52 kg	

Max. A3

Colour: 11.5 sec.

Max. 999 copies

Print: 600 x 600 dpi

TIFF, PDF, JPEG*7

USB drive

Equivalent to 256 levels

Push scan (via control panel)

Scan: 600 x 600 dpi, 600 x 400 dpi

Network Printer

Resolution Interface	600 x 600 dpi USB 2.0 (host, high-speed), 10Base-T/100Base-TX/1000Base-T, wireless LAN (IEEE 802.11 b/g/n)*9
Supported OS ^{*10}	Windows Server® 2008, Windows Server® 2008 R2, Windows Server® 2012, Windows Server® 2012 R2, Windows Server® 2016, Windows Server® 2019, Windows® 7, Windows® 8.1, Windows® 10, Mac OS 106, 10.7, 10.8, 10.9, 10.10, 10.11, 10.12, 10.13, 10.14
Network protocols	TCP/IP
Printing protocols	LPR, Raw TCP (port 9100), FTP for downloading print files, IPP, WSD
PDL	Standard: PCL 6 emulation Option: PostScript® 3™ emulation
Available fonts	80 fonts for PCL, 136 fonts for PostScript 3 emulation

B/W Facsimile (requires optional BP-FX10)

Compression method Communication protocol Transmission time Modem speed Transmission resolution **Recording size** Memory

Greyscale levels

MH/MR/MMR/JBIG Super G3/G3 Less than 3 seconds*11 33,600 bps to 2,400 bps with automatic fallback From Standard (203.2 x 97.8 dpi) to Ultra Fine (406.4 x 391 dpi) A3 to A5 64 MB (built-in) Equivalent to 256 levels

Design and specifications are subject to change without prior notice

• QR Code is a registered trademark of DENSO WAVE INCORPORATED in Japan and other countries. AReader and the AReader logo are registered trademarks of Tokyo Shoseki Co., Ltd. IOS is a trademark or registered trademark of Cisco Systems, Inc. in the US and other countries and is used under license by Apple Inc. Android is a trademark of Google LLC. Windows and Windows Server are either registered trademarks or trademarks of Microsoft Corporation in the US and/or other countries. Mac is a trademark of Apple Inc., registered in the US and other countries. PCL is a registered trademark of Hewlett-Packard Company. PostScript 3 is either a registered trademark or trademark of Adobe Systems Incorporated in the US and/or other countries. All other brand names and product names may be trademarks or registered trademarks of their respective owners.

- *1: Long-edge feeding.
- *2:
- Only short-edge feeding can be used with A6 paper. In a standard measurement environment. May vary depending on operating conditions and *3: environment.
- Long-edge feeding of A4 sheets from 1st paper tray, using document glass, MFD in fully ready condition. May vary depending on operating conditions and environment. Scan speed will vary depending on the type of document, the scan settings, operating conditions, *5:
- and environment. Based on Sharp's A4 standard chart, using document feeder, long-edge feeding, one-sided scanning, and factory default settings.
- *6: Resolution will vary depending on the size of the scanned area
- Colour/greyscale only.
- Requires Network Scanner Tool Lite. *8:
- Requires optional MX-EB18. *9:
- *10: Requires optional MX-PK11 for Mac OS
- *11: Based on Sharp's standard chart with approx. 700 characters (A4 feeding) at standard resolution in Super G3 mode, 33,600 bps, JBIG compression.



* 882 mm when multi bypass tray is extended

Shown with optional equipment.

SHARP

Distributed by: SHARP CORPORATION OF AUSTRALIA PTY LTD

ABN 40 003 039 405 P.O. Box 84, Macquarie Park, NSW 2113 Tel: (02) 9830 4600 www.sharp.net.au